Automatic parallelisation from high-level abstractions for mesh-based simulations

Gábor Dániel Balogh, Dr. István Reguly, Prof. Mike Giles, Dr. Gihan Mudalige

Pázmány Péter Catholic University Faculty of Information Technology and Bionics

June 22, 2017



Outline

- Motivation
- Structured and unstructured grids
- OPS/OP2
 - Abstraction
 - API
- Optimizations performed inside OP2 and OPS
 - Data layout
 - Checkpointing
- Performance

Future proofing parallel HPC applications


- Hardware is rapidly changing with ambitions to overcome exascale challenges
- There is considerable uncertainty about which platform to target
 - Not clear which architectural approach is likely to "win" in the long-term
 - Not even clear in the short-term which platform is best for each application
- Increasingly complex programming skills set needed to extract best performance for your workload on the newest architectures.
 - Need a lot of platform specific knowledge
 - Cannot be re-coding applications for each "new" type of architecture or parallel system.

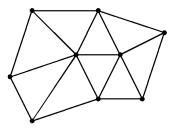
One approach to develop future proof HPC applications is the use of domain specific high-level abstractions (HLAs)

- Provide the application developer with a domain specific abstraction
 - To declare the problem to be computed
 - Without specifying its implementation
 - Use domain specific constructs in the declaration
- Create a lower implementation level
 - To apply automated techniques for translating the specification to different implementations
 - Target different hardware and software platforms
 - Exploit domain knowledge for better optimisations on each hardware system

	Domain specific Declaration						
Autor Techn	nated iques		 				
	Optimized Implementation						

Structured and unstructured grids





- Structured grids
 - Logical indexing with implicit connectivity
 - Easy to parallelize, including on GPUs
- Unstructured grids
 - A collection of nodes, edges, etc., with explicit connections e.g. mapping tables define connections from edges to nodes
 - Much harder to parallelize
 - For many interesting cases, unstructured meshes are the only tool capable of delivering correct results

OP2/OPS

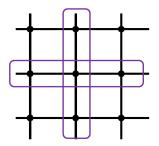
- Open Source project
- OP2 based on OPlus (Oxford Parallel Library for Unstructured Solvers), developed for CFD codes on distributed memory clusters
- OPS (Oxford Parallel Structured software) based on OP2, for structured mesh applications
- Support application codes written in C++ or FORTRAN
- Looks like a conventional library, but uses code transformations (source to source translator) to generate parallel codes

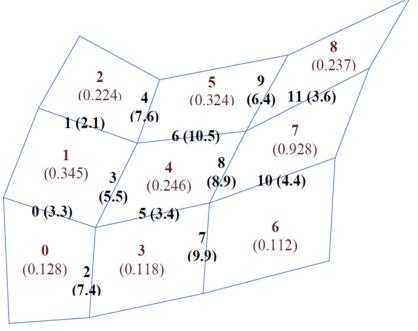
OP2 Abstraction

- Sets (e.g. nodes, edges, faces)
- Datasets on sets (e.g. flow variables)
- Mappings (e.g. from edges to nodes)
- Parallel loops
 - Operate over all members of one set
 - Datasets accessed at most one level of indirection
 - User specifies how data is used (e.g. Read-only, write-only, increment, read/write)
- Restrictions
 - Set elements can be processed in any order, doesn't affect results within machine precision
 - Static sets and mappings (no dynamic grid adaptation)

OPS Abstraction

- Blocks
- Datasets on blocks
- Stencils
- Parallel loops
 - Operate over elements of a block
 - Accessing data through stencils, describing type of access





OP2 declarations

int nedges = 12; int ncells = 9;

int edge_to_cell[24] = {0,1, 1,2, 0,3, 1,4, 2,5, 3,4, 4,5, 3,6, 4,7, 5,8, 6,7, 7,8};

```
op_set edges = op_decl_set(nedges, "edges");
op_set cells = op_decl_set(ncells, "cells");
op_map pecell =
op_decl_map(edges, cells, 2, edge_to_cell,
                               "edge_to_cell_map");
```

OP2 declarations

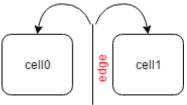
```
double cell_data[9] = {0.128, 0.345, 0.224, 0.118,
0.246, 0.324, 0.112, 0.928, 0.237};
```

```
double edge_data[12] = {3.3, 2.1, 7.4, 5.5, 7.6,
3.4, 10.5, 9.9, 8.9, 6.4, 4.4, 3.6};
```

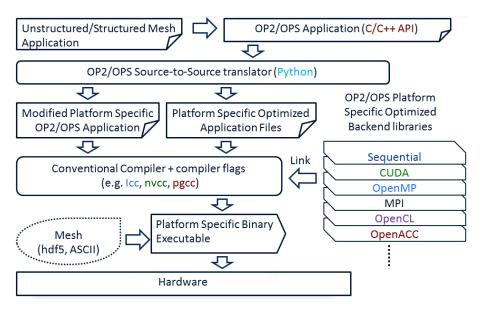
Example

OP2 loop over edges

```
void res(double* edge,
        double* cell0,
        double* cell1){
   *cell0 += *edge;
   *cell1 += *edge;
}
```



```
op_par_loop(res,"residual_calculation", edges,
  op_arg(dedges, -1, OP_ID, 1, "double", OP_READ,
  op_arg(dcells, 0, pecell, 1, "double", OP_INC),
  op_arg(dcells, 1, pecell, 1, "double", OP_INC));
```



- Array-of-structs (AoS) storage preferred to struct-of-arrays (SoA)
 - Better cache hits for indirect addressing
 - Data transfers on GPU still largely "coalesced"

а	b	с	d	а	b	с	d	а	b	с	d	а	b	с	d	
---	---	---	---	---	---	---	---	---	---	---	---	---	---	---	---	--

(a) Array-of-Structures (AoS)

а	а	а	а	b	b	b	b	С	с	с	с	d	d	d	d	
---	---	---	---	---	---	---	---	---	---	---	---	---	---	---	---	--

(b) Structure-of-Arrays (SoA)

- Distributed memory parallelization using MPI makes use of non-blocking communications for overlapping computation with communications
 - First compute set elements that does not require referring halo elements while halo elements are fetched from corresponding MPI neighbour
 - On GPU clusters halos needs to be copied each time on to the GPU global memory from host via the PCIe bus
 - Tracking changes of data to minimize the number of MPI messages

- Abstraction makes it possible to implement automatic check-pointing
 - Save data every X minutes, if a crash happens, read back and continue

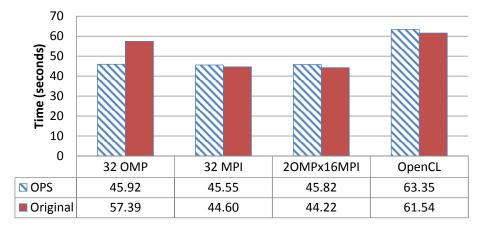
- We can implement lazy execution
 - Don't have to execute a loop immediately, unless it has a reduction that is used afterwards
 - Queue up a sequence of loops to be executed
 - Data dependency analysis at run-time
 - Find the optimum point for check-pointing
 - Communication avoidance

Cloverleaf

- Mini-app Representative, but lightweight application-
 - 6K LoC
- 2D/3D Structured Hydrodynamics
- Explicit solution to the compressible Euler equations
- Single material
- Finite volume predictor/corrector Lagrangian step followed by an adaptive remap

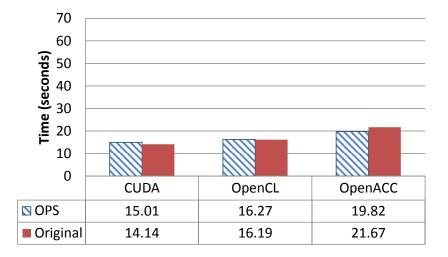


Single Node Performance CPU (2x8-core Intel CPU) (3840 x 3840 mesh, 87 iterations)



OPS

Single Node Performance GPU (K20) (3840 x 3840 mesh, 87 iterations)

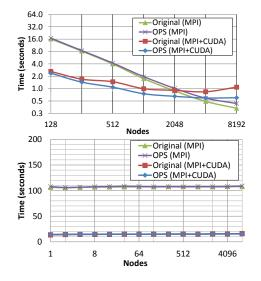


OPS

Performance Scaling (Titan)

Strong Scaling 15360 × 15360 mesh (87 iterations)


Weak Scaling 3840 × 3840 mesh per node (87 iterations)



OP2

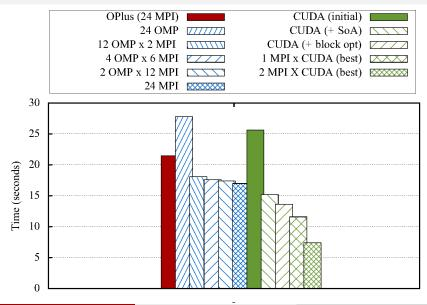
Rolls Royce - Hydra

- Hydra is an unstructured mesh production CFD application used at Rolls-Royce for simulating turbo-machinery of Aircraft engines
- Production code is written in FORTRAN 77
 - 50K lines with 1000 parallel loops
- Originally using the OPlus library (predecessor of OP2)
- For real production problems, simulation time is in the order of hours, up to days for large calculations

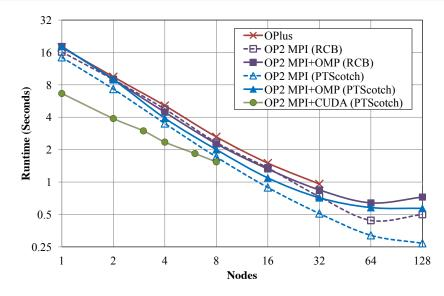


OP2

Hydra Oplus - OP2 performance



Hydra performance scaling



OPS/OP2

Other apps with OP2 and OPS

OP2

- Airfoil mini-app
 - non-linear 2D inviscid airfoil code
 - solves 2D Euler equations
- Volna
 - numerical modelling of tsunami waves

OPS

- Tealeaf mini-app
 - linear heat conduction equation
 - solves a sparse system of linear equations, without explicitly forming the sparse matrix
- OpenSBLI
 - compressible navier-stokes solver

Summary

- OP2/OPS abstraction facilitate the development of application for parallel execution
- Nearly optimal performance
 - but the optimization is done automatically, not by the developer
- Automatic support for different parallelization models and features
- Future proof maintainable application source
 - Support future parallel systems based on the back-ends